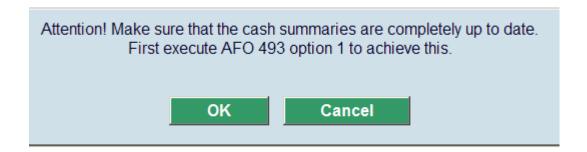
# **AFO 496 – Financial summary**

#### 496.1 Introduction

The system can produce financial summaries. For this you must first define a profile in AFO 494 – Cash desk management – Cash desk list profiles.

You also must ensure the summaries are up-to-date, via AFO 493. When you omit to do this, the system will show the following warning when starting AFO 496:



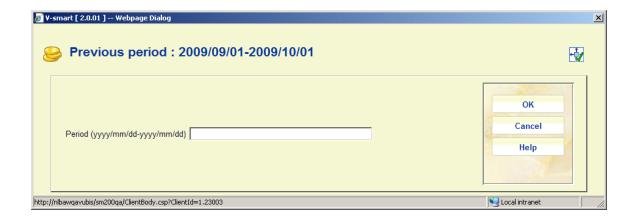
## 496.2 Generate financial summary

After choosing this option and acknowledging the warning, the following form will be displayed:



Enter a valid profile, as defined in AFO 494 and click OK.

On the next form you must enter a period:



this must be done by specifying a beginning and end date, like:

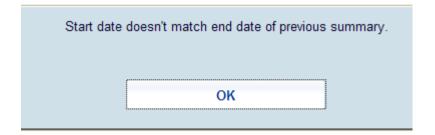
2009/03/01-2009/03/17

Then the standard form for generating output is displayed.

#### **Notes**

The top of the form may display the date range of the previous run for a profile of a cumulative type. This will always display, even if the last run you did was for a profile NOT of a cumulative type.

If the Profile selected is of a cumulative type, then you may see a message when the dates are not sequential to the previous period:

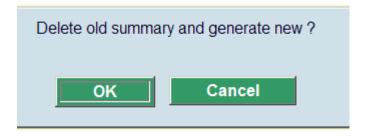


After acknowledging this message, the system will redisplay the input form for the date range.

When you try to generate the same summary twice., the following warning is displayed:



But by confirming the next screen, you can generate the summary again:



### Document control - Change History

Version	Date	Change description	Author
1.0	June 2008	creation	
2.0	November 2009	general overhaul: textual improvements, better screen shots part of 3.0 updates	